# UTILIZATION PROFILER

for Evaluation and Management Codes

for

# Test Doctor, M.D.

in the specialty of

# **FAMILY PRACTICE**

State: NC

Zip Code: 28658

Medicare Carrier Code: **05535** 

Medicare Locality Code: **00** 

For period dated

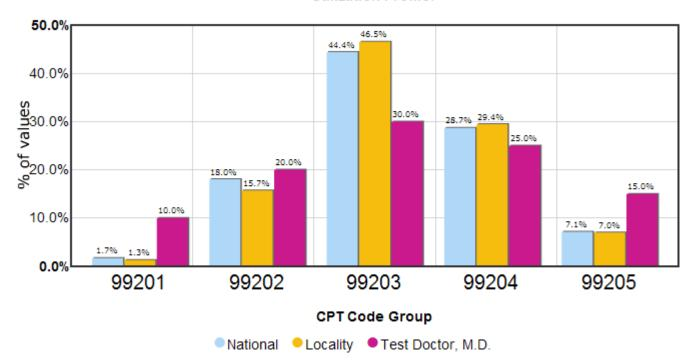
from: 1/1/2008 to: 12/31/2008

Generated

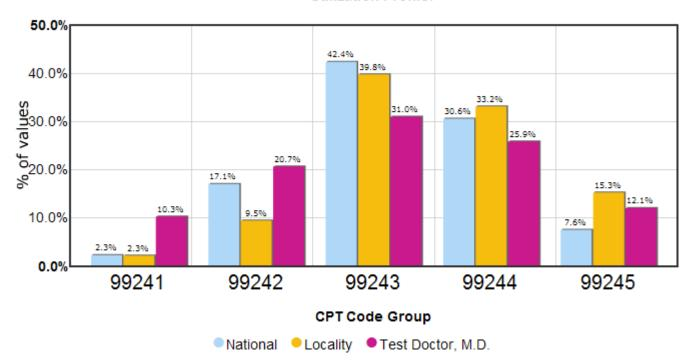
5/22/2009 9:16:45 AM

MDTools.com

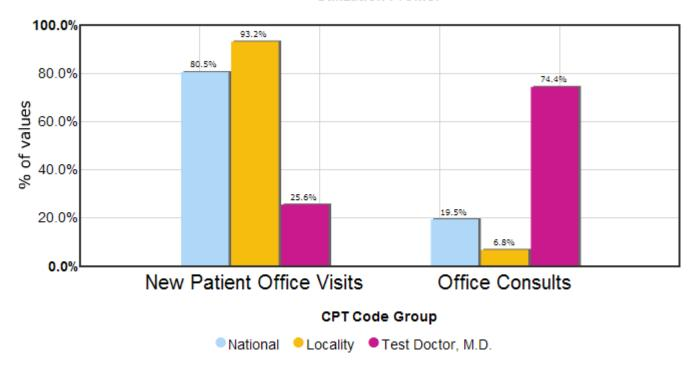
Practice Management Tools for Healthcare Professionals



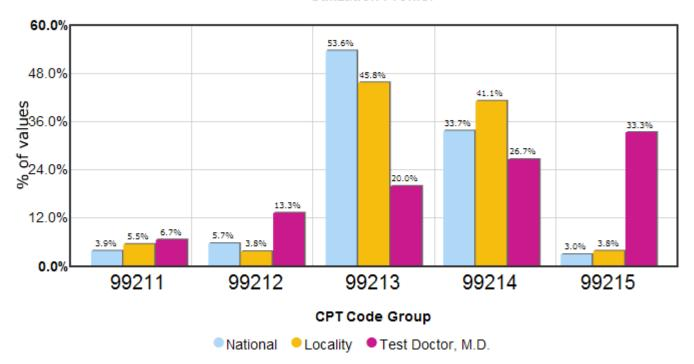
CPT Code	DESCRIPTION	National Utilization	Locality Utilization %	Your Utilization %	Your Utilization QTY
99201	NEW PATIENT - FOCUSED	1.73%	1.30%	10.00%	100
99202	NEW PATIENT - EXPANDED	18.05%	15.71%	20.00%	200
99203	NEW PATIENT - DETAILED	44.38%	46.54%	30.00%	300
99204	NEW PATIENT - COMPREHENSIVE	28.70%	29.44%	25.00%	250
99205	NEW PATIENT - COMPLEX	7.15%	7.02%	15.00%	150
Group Total					1000



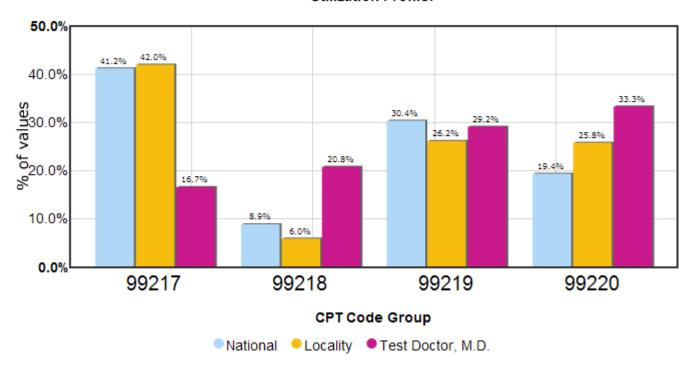
CPT Code	DESCRIPTION	National Utilization	Locality Utilization %	Your Utilization %	Your Utilization QTY
99241	CONSULT - FOCUSED	2.34%	2.25%	10.34%	300
99242	CONSULT - EXPANDED	17.09%	9.50%	20.69%	600
99243	CONSULT - DETAILED	42.37%	39.79%	31.03%	900
99244	CONSULT - COMPREHENSIVE	30.62%	33.17%	25.86%	750
99245	CONSULT - COMPLEX	7.57%	15.28%	12.07%	350
Group Total					2900



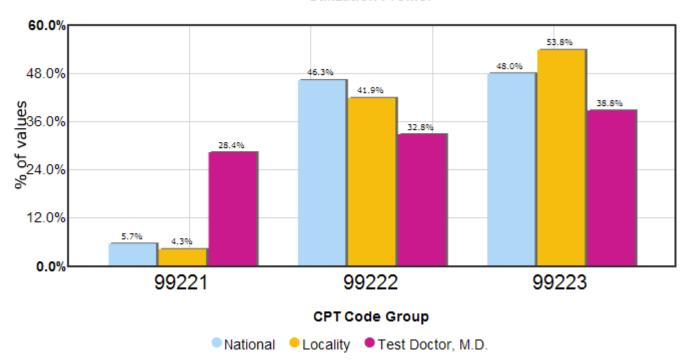
Group	National Utilization %	Locality Utilization %	Your Utilization %	Your Utilization QTY
New Patient Office Visits	80.53%	93.16%	25.64%	1000
Office Consults	19.47%	6.84%	74.36%	2900
	3900			



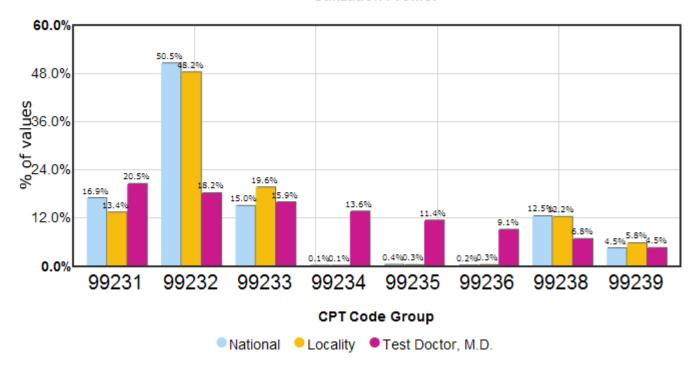
CPT Code	DESCRIPTION	National Utilization	Locality Utilization %	Your Utilization %	Your Utilization QTY
99211	EST PATIENT - MINIMAL	3.88%	5.54%	6.67%	25
99212	EST PATIENT - FOCUSED	5.75%	3.75%	13.33%	50
99213	EST PATIENT - EXPANDED	53.62%	45.76%	20.00%	75
99214	EST PATIENT - DETAILED	33.75%	41.11%	26.67%	100
99215	EST PATIENT - COMPREHENSIVE	3.01%	3.84%	33.33%	125
Group Total					375



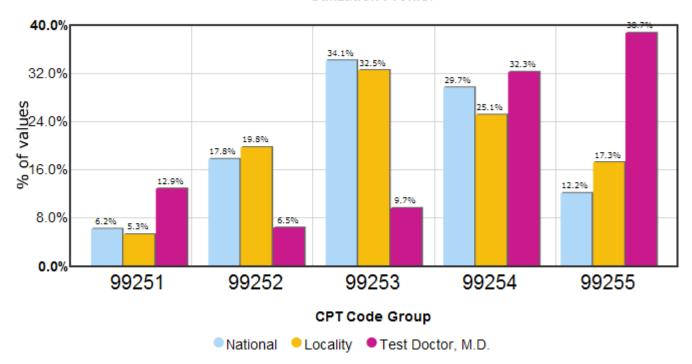
CPT Code	DESCRIPTION	National Utilization	Locality Utilization %	Your Utilization %	Your Utilization QTY
99217	HOSP OBSERVATION-DISCHARGE SERVICES	41.25%	42.01%	16.67%	200
99218	HOSP OBSERVATION-LOW COMPLEXITY	8.94%	5.98%	20.83%	250
99219	HOSP OBSERVATION-MOD COMPLEXITY	30.41%	26.19%	29.17%	350
99220	HOSP OBSERVATION-HIGH COMPLEXITY	19.40%	25.82%	33.33%	400
Group Total					1200



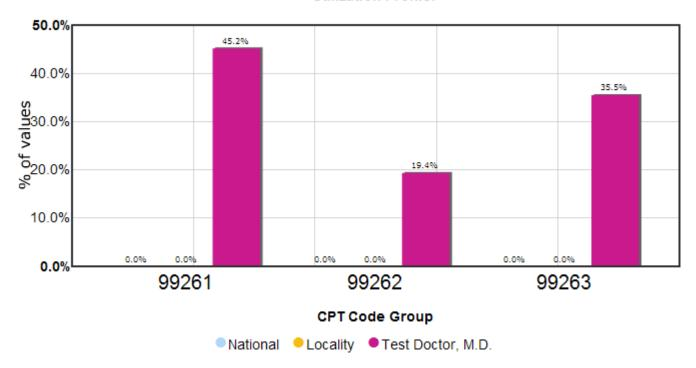
CPT Code	DESCRIPTION	National Utilization	Locality Utilization %	Your Utilization %	Your Utilization QTY
99221	INITIAL HOSP CARE-LOW COMPLEXITY	5.66%	4.28%	28.36%	475
99222	INITIAL HOSP CARE-MOD COMPLEXITY	46.34%	41.90%	32.84%	550
99223	INITIAL HOSP CARE-HIGH COMPLEXITY	48.00%	53.82%	38.81%	650
Group Total					1675



CPT Code	DESCRIPTION	National Utilization	Locality Utilization %	Your Utilization %	Your Utilization QTY
99231	SUBSEQ HOSPITAL VISIT - FOCUSED	16.92%	13.37%	20.45%	900
99232	SUBSEQ HOSPITAL VISIT-EXPANDED	50.46%	48.23%	18.18%	800
99233	SUBSEQ HOSPITAL VISIT-DETAILED	14.99%	19.61%	15.91%	700
99234	OBSERVATION-DETAILED	.15%	.13%	13.64%	600
99235	OBSERVATION-COMPREHENSIVE	.38%	.35%	11.36%	500
99236	OBSERVATION-COMPLEX	.18%	.33%	9.09%	400
99238	DISCHARGE DAY SERVICES 30 MIN OR LESS	12.46%	12.23%	6.82%	300
99239	DISCHARGE DAY SERVICES OVER 30 MIN	4.47%	5.76%	4.55%	200
Group Total					4400



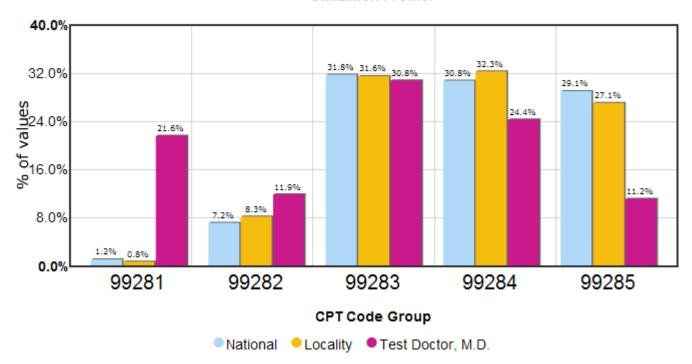
CPT Code	DESCRIPTION	National Utilization	Locality Utilization %	Your Utilization %	Your Utilization QTY
99251	HOSPITAL CONSULT - FOCUSED	6.22%	5.31%	12.90%	100
99252	HOSPITAL CONSULT - EXPANDED	17.81%	19.77%	6.45%	50
99253	HOSPITAL CONSULT - DETAILED	34.14%	32.52%	9.68%	75
99254	HOSPITAL CONSULT - COMPREHENSIVE	29.67%	25.15%	32.26%	250
99255	HOSPITAL CONSULT - COMPLEX	12.16%	17.26%	38.71%	300
Group Total					775



CPT Code	DESCRIPTION	National Utilization	Locality Utilization %	Your Utilization %	Your Utilization QTY
99261	F/U HOSPITAL CONSULT - LOW COMPLEXITY	.00%	.00%	45.16%	700
99262	F/U HOSPITAL CONSULT - MOD COMPLEXITY	.00%	.00%	19.35%	300
99263	F/U HOSPITAL CONSULT - HIGH COMPLEXITY	.00%	.00%	35.48%	550
Group Total					1550

No data to display.

CPT Code	DESCRIPTION	National Utilization	Locality Utilization %	Your Utilization %	Your Utilization QTY
	Group Total				0



CPT Code	DESCRIPTION	National Utilization	Locality Utilization %	Your Utilization %	Your Utilization QTY
99281	E.R. CARE - FOCUSED	1.18%	.77%	21.64%	87
99282	E.R. CARE - EXPANDED	7.20%	8.27%	11.94%	48
99283	E.R. CARE - DETAILED	31.77%	31.55%	30.85%	124
99284	E.R. CARE - COMPREHENSIVE	30.80%	32.31%	24.38%	98
99285	E.R. CARE - COMPLEX	29.06%	27.10%	11.19%	45
Group Total					402